
Rainbow recipes

Story and photographs by Peter




Backfield rainbows are rare.



Water park rainbows only show up in the summer.



Even our rainbow mural didn't survive the next coat of paint. When the portables became beige everyone started looking for rainbow substitutes.



Some built with "stained glass" blocks near a window full of morning sun.



Others went outside and emptied the bucket of chalk...



...or played under a billowing parachute.



A group in our tie-dyed field trip T-shirts created its own water park rainbow...



...while a group at Science World posed for a special camera hoping to be rainbows and "stars".



Everyone wanted a rainbow recipe. So we created a bunch. Here are two:




Eat something **red** with chopsticks...



...carve a bunch of **orange** Jack and Jill-o-lanterns...



...collect enough **yellow** dandelions to make a bouquet plus one extra...



...fashion a **green** seaweed wig at the beach...



...swing into the wild **blue** yonder...



...wear indigo-violet at preschool graduation.



That's all the colors you need for rainbow science.



Here is the second recipe. Wear **red** kitchen gear to stir fry a pan of Iron Chef pasta...



...kick your way to an **orange** belt in karate...




...spike a **yellow** tetherball...



...make your face **green** – face paint or pin-mask, it doesn't matter which...



...find something round and **blue** to run with or to bounce on...



...craft an **indigo-violet** stuffie.



That's all the colors you need to be superhero ROY G BIV-man. The rainbow-caped crusader.

Rainbow recipes Story and photographs by Peter

Spare Time Fun Centre April 2020